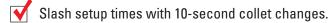
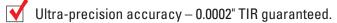
ROYAL QUICK-GRIPT CNC COLLET CHUCKS



America's Most Advanced Lathe Workholding System







Parallel grip collets provide full-length part contact for maximum holding power.

Extreme rigidity enables very aggressive chip removal.

Exclusive Bolt & Go™ mounting advantage for fast, precise, spindle mounting.

Compact dimensions optimize tool clearance.

Greater gripping force than standard jaw chucks at high RPM.





Check out the Royal Quick-Grip video at www.colletchucks.com



www.royalproducts.com

Big Benefit #1

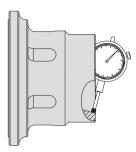
Ten-Second Collet Changes



No caps to remove or threads to bind - so easy a child can do it.

Big Benefit #2

Ultra-Precision Accuracy – 0.0002" or Better



Much more accurate than S-type collet chucks and no time wasted boring jaws.

Big Benefit #3

Industry-Leading Gripping Range - 0.062"

Spring-Type Collet



With a spring-type collet, unless the bore is exactly sized to the workpiece diameter there will be reduced contact, resulting in compromised accuracy and grip force.

Quick-Grip Collet

With a Quick-Grip™ collet. the segments always remain parallel to the workpiece, covering a full 1/16" range and ensuring optimum accuracy and grip force.

Big Benefit #4

Slash Cycle Times and Boost Throughput

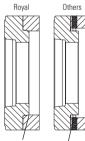
Exceptional Grip Force and Rigidity More Aggressive Chip Removal Rates **More Aggressive Chip Removal Rates Faster Cycle Times** Faster Cycle Times **Increased Throughput** Increased Throughput **Higher Profits**

Big Benefit #6

Exclusive Royal Bolt and Go™ **Mounting Advantage**

For fast, rigid and precise mounting. Never a need to dial in

the accuracy.



Perfect Face & Jack Screw Point Contact Taper Contact

Big Benefit #7

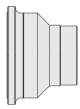
Risk-Free Performance Guarantee



When you buy a Royal Quick-Grip Collet Chuck, you're protected. If you aren't absolutely thrilled with its performance, we'll take it back and arrange for a full refund - no questions asked.

Big Benefit #5

Most Compact Collet Chucks in the Industry



Compact

The traditional length ensures that these chucks can accommodate most machine drawtubes, while a greatly reduced nose diameter offers the best tool clearance in the industry.



Ultra-Compact

These are the smallest collet chucks available. Often mounted on sub-spindles, Royal's Ultra-Compact CNC Collet Chucks make a great choice when maximum z-axis capacity is the primary requirement.

Contact Your Select Royal Products Distributor:



COMPLETE METALWORKING **SOLUTIONS**

(800) 991-4225

www.ahbinc.com ISO Certified customerservice@ahbinc.com